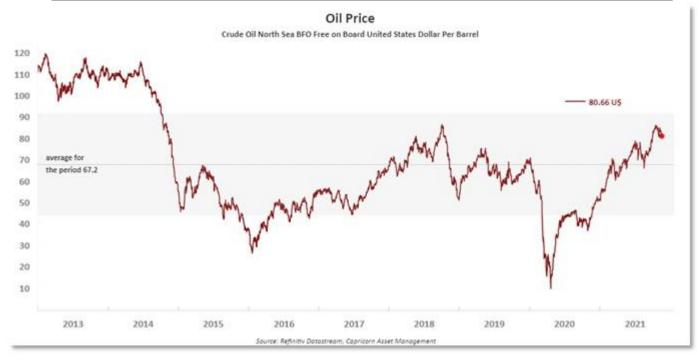


## **Market Update**

## Thursday, 18 November 2021



## **Global Markets**

Stock markets slipped on Thursday and safe havens such as government bonds, gold and the yen were supported in Asia, as a hint of uneasiness crept in over the outlook for interest rates and growth, particularly outside of the United States.

Oil prices skidded to a six-week low on concern about a supply overhang and the prospect of China, Japan and the United States dipping into their fuel reserves, with Brent futures last at \$79.77, more than 8% off last month's three-year high.

The risk-sensitive Australian dollar also fell to a six-week trough of \$0.7256.

Japan's Nikkei was down 0.6% in early trade. MSCI's index of Asian shares outside Japan dropped 0.5% and S&P 500 futures were flat after the index eased a little bit overnight. The mood was softest in Hong Kong where concern over the earnings outlook weighed on tech stocks and an almost 5% drop in heavyweight Alibaba dragged the Hang Seng about 1% lower.

"We do seem to have stalled somewhat as we head into the year end," said Jun Bei Liu, a portfolio manager at Tribeca Investment Partners in Sydney. "Investors perhaps are just taking a bit of pause," she said, in the wake of a strong U.S. results season, but as inflation and China's slowdown loom as macroeconomic headwinds.

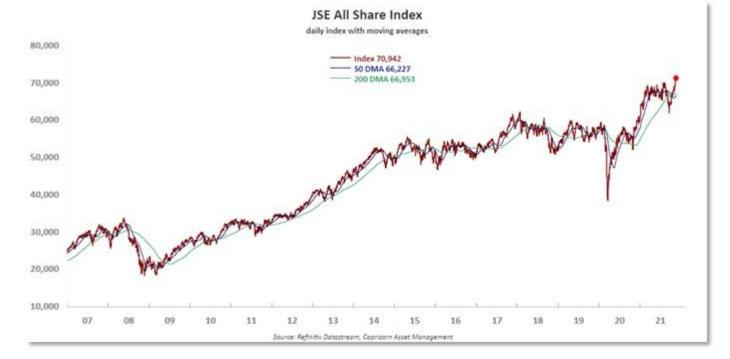
The yen, a safe-haven asset which has also lately been sensitive to oil prices, had its sharpest oneday jump against the dollar in three months on Wednesday while gold rose almost 1% and Treasuries rallied along the curve. Gold rose a further 0.1% to \$1,869 an ounce in Asia on Thursday. The yen edged up to 113.94 per dollar.

Benchmark 10-year Treasury yields were steady in Tokyo at 1.5889% after falling about 5.5 basis points overnight.

The day ahead is quiet on the calendar, with appearances from central bankers in Australia, the United States and Europe and U.S. jobless claims data the highlights.

Against the backdrop of apparent caution is a surging U.S. dollar, as U.S. data has turned surprisingly strong just as doubts have arisen over the outlook for other major economies. On Wednesday figures showed a jump in building permits and the backlog of house construction rose to a 15-year high - underscoring strong demand on the heels of a better-than-expected retail sales report on Tuesday.

By contrast Europe is grappling with a fourth wave of COVID-19 cases and fresh restrictions to curb it, while the central bank is pushing back on pressure to raise rates. The euro has recovered from a trip below \$1.13 on Wednesday but remains shaky at \$1.1325 and is braced for its worst month on the dollar since June when the Federal Reserve had surprised investors with a hawkish shift in tone.



#### **Source: Thomson Reuters Refinitiv**

## **Domestic Markets**

South Africa's rand advanced on Wednesday, as retail sales rose and consumer inflation came in unchanged. At 1532 GMT, the rand traded at 15.4650 against the dollar, 0.3% firmer than its previous close.

Statistics agency data showed September retail sales rose 2.1% year on year, versus expectations for a 0.2% contraction, while annual consumer inflation stayed at 5.0% in October, the same level as in September. Investors were watching both releases for clues as to whether the central bank will raise interest rates at its final monetary policy meeting of the year.

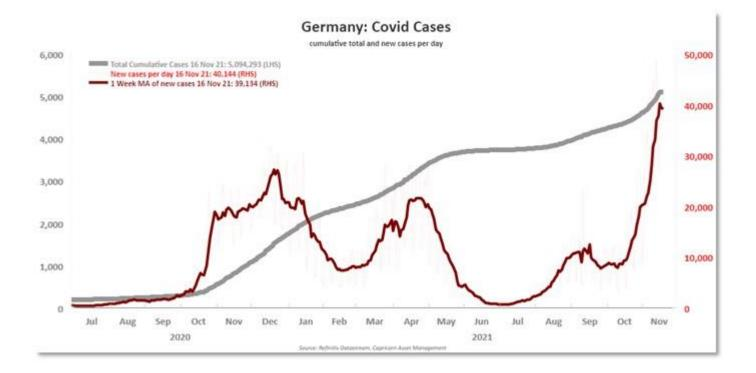
The South African Reserve Bank (SARB) will announce its latest repo rate decision at around 1300 GMT on Thursday. A Reuters poll showed economists are split on the outcome, with 13 predicting the rate will remain unchanged at 3.5% and seven expecting a 25 basis point increase. The SARB slashed rates by 300 basis points last year to a record low as the economy battled the coronavirus crisis. However, there has been a modest pickup in inflationary pressures in the second half of this year.

The Johannesburg Stock Exchange's main indexes were little changed after strong gains recently. The blue-chip Top-40 index ended the day up 0.09% at 64,337 points after setting a new record on Tuesday. The All-share index, which crossed 70,000 points on Monday for the first time, gained 0.01% to 70,942.

Wayne McCurrie, portfolio manager at FNB, said technology investors and index heavyweights Naspers and Prosus had driven the recent rally, as concerns over the Chinese government's crackdown on technology companies had subsided somewhat and local economic prospects improved. Naspers, through subsidiary Prosus, controls around 29% of Chinese technology giant Tencent Holdings. Prosus said on Tuesday that it expects a large rise in earnings per share for the first half of its 2022 fiscal year.

## **Corona Tracker**

21:25	17-Nov-2021		GLOBAL CASES SOURCE - REUTERS
Total Deaths	New Cases	Confirmed Cases	
5,372,900	330,323	254,835,427	GLOBAL



### **Source: Thomson Reuters Refinitiv**

Once I knew only darkness and stillness... my life was without past or future... but a little word from the fingers of another fell into my hand that clutched at emptiness, and my heart leaped to the rapture of living. Helen Keller

# **Market Overview**

MARKET INDICATORS (Thomson Reute	rs)			18 NO	vember 202
Money Market TB Rates %		Last close	Difference	Prev close	Current Spo
3 months		4.30	-0.083	4.38	4.3
6 months	1	4.84	0.017	4.83	4.8
9 months	1	5.33	0.017	5.31	5.3
12 months	÷	5.49	0.044	5.45	5.4
Nominal Bond Yields %		Last close	Difference	Prev close	Current Spo
GC22 (Coupon 8.75%, BMK R2023)	4	4.50	-0.030	4.53	Contraction of the second second
GC23 (Coupon 8.85%, BMK R2023)		6.38	-0.030	6.41	
GC24 (Coupon 10.50%, BMK R186)		7.50	-0.060	7.56	
GC25 (Coupon 8.50%, BMK R186)		7.73	-0.060	7.79	
GC26 (Coupon 8.50%, BMK R186)		8.70	-0.060	8.76	
GC27 (Coupon 8.00%, BMK R186)		8.93	-0.060	8.99	
GC30 (Coupon 8.00%, BMK R2030)		10.25	-0.105	10.35	
GC32 (Coupon 9.00%, BMK R213)		11.02	-0.120	11.14	
GC35 (Coupon 9.50%, BMK R209)	-	11.70	0.035	11.66	
GC37 (Coupon 9.50%, BMK R2037)	1	12.35	0.040	12.31	
GC40 (Coupon 9.80%, BMK R214)		13.02	-0.050	13.07	
GC43 (Coupon 10.00%, BMK R2044)	-	13.38	0.055	13.32	
GC45 (Coupon 9.85%, BMK R2044)	1	13.35	0.055	13.30	
GC48 (Coupon 10.00%, BMK R2048)	1	13.40	0.065	13.33	
GC50 (Coupon 10.25%, BMK: R2048)	1	13.63	0.065	13.56	
Inflation-Linked Bond Yields %	-	Last close	Difference		Current Sp
GI22 (Coupon 3.55%, BMK NCPI)	Ð	3.95	0.000	3.95	
GI25 (Coupon 3.80%, BMK NCPI)	÷	3.94	0.000	3.94	
GI27 (Coupon 4.00%, BMK NCPI)	1	4.99	0.000	4.99	
		6.20	0.000	6.20	
GI29 (Coupon 4.50%, BMK NCPI)	5				
GI33 (Coupon 4.50%, BMK NCPI)	E)	7.96	0.000	7.96	
GI36 (Coupon 4.80%, BMK NCPI)	E)	8.18	0.000	8.18	
Commodities		Last close	Change		Current Sp
Gold	680	1,867	0.92%	1,850	
Platinum		1,057	-0.37%	1,061	
Brent Crude		80.3	-2.61%	82.4	
Main Indices		Last close	Change	Contractor Attended	Current Sp
NSX Overall Index	1	1,496	1.03%	1,480	1,49
ISE All Share	T	70,942	0.01%	70,938	70,94
SP500		4,689	-0.26%	4,701	4,68
FTSE 100		7,291	-0.49%	7,327	7,29
Hangseng		25,650	-0.25%	25,714	25,30
DAX	1	16,251	0.02%	16,248	
ISE Sectors	191	Last close	Change	Prev close	Current Sp
Financials	-	14,132	0.74%	14,029	
Resources	-	65,186	0.43%	64,905	
Industrials		95,178	-0.50%	95,652	
Forex		Last close	Change	and the second se	Current Sp
N\$/US dollar		15.46	-0.18%	15.49	
N\$/Pound	-	20.84	0.22%	20.80	
N\$/Euro	alla	17.50	-0.18%	17.53	
US dollar/ Euro	3	1.132	0.00%	1.132	
	24				5A
Interact Pater & Inflation		Namibia			
Interest Rates & Inflation		Oct 21	Sep 21	Oct 21	Sep 21
Central Bank Rate	E)	3.75	3.75	3.50	3.50
Prime Rate	-E)	7.50	7.50	7.00	7.00
		Oct 21	Sep 21	Oct 21	Sep 21
Inflation	Ŷ	3.6	3.5	5.0	5.0

#### Notes to the table:

- The money market rates are TB rates
- "BMK" = Benchmark
- "NCPI" = Namibian inflation rate
- "Difference" = change in basis points
- Current spot = value at the time of writing
- NSX is the Overall Index, including dual listeds

#### **Source: Thomson Reuters Refinitiv**

Important note: This is not a solicitation to trade and CAM will not necessarily trade at the yields and/or prices quoted above. The information is sourced from the data vendor as indicated. The levels of and changes in the yields need to be interpreted with caution due to the illiquid nature of the domestic bond market.



W Bank Windhoek

## For enquiries concerning the Daily Brief please contact us at

### Daily.Brief@capricorn.com.na

### Disclaimer

The information contained in this note is the property of Capricorn Asset Management (CAM). The information contained herein has been obtained from sources which and persons whom the writer believe to be reliable but is not guaranteed for accuracy, completeness or otherwise. Opinions and estimates constitute the writer's judgement as of the date of this material and are subject to change without notice. This note is provided for informational purposes only and may not be reproduced in any way without the explicit permission of CAM.

A member of **W** Capricorn Group